


Self-registration manual

Master's degree new access enrolment

 Edifici Blanc
Av. Can Domènech S/N
Campus UAB
Bellaterra 08193

 Masters.fuabformacio@uab.cat

 935 929 710



Important information

1. Before starting the self-registration, **check the information on the [master's degree website](#)**.
2. **It is mandatory to submit the access documentation** with any of these options:
 - Make a true certified copy in the [UAB General Register](#) with an appointment. Afterwards submit them to the [Academic Management](#).
 - If the documentation has a **QR code** or **Safe Verification Code**, it is not necessary to do a true certified copy, you can submit it directly by e-mail: masters.fuabformacio@uab.cat
 - !! If you are an international student, check the information about the [legalization of documents](#).
3. If you detect any connection or functioning problem of the application:
 - Check whether there is any incidence notice on the website
 - Otherwise, contact de Academic Management:



masters.fuabformacio@uab.cat



935 929 710



Identification

1. In order to start the self-registration you will need your **NIU (University Identification Number)** and **password**.


- If you do not remember your NIU or password, you can recover them: [Managing passwords](#)


2. Then you will be able to **access the self-registration**:

[Self-registration of other undergraduates and master's degree students](#)

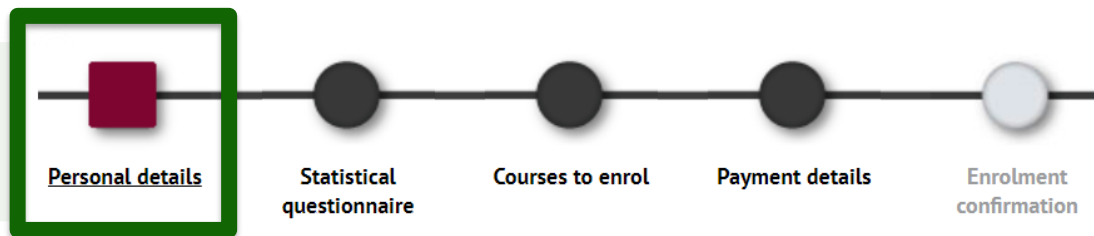
3. Once you are in, you must **select the studies** you are currently doing:

Select Study Plan



Selection	Center	Syllabus	Registration Period Start	Registration End Date
	2582 - Escola Fundació Universitat Autònoma de Barcelona-Formació		Open period	

STEP 1



1. **Check your personal data** and update them in case of modifications. It is not mandatory to fill in the Spanish Social Security Number (NUSS).

2. You must **read and accept the privacy and intellectual authority normative**.



Information important about:

Open the link to accept

- The right to the privacy of the students, teachers and administration staff and services of the UAB.
- The right to the recognition of intellectual authorship.

3. You must also **read and accept the information about the management of your personal data**.

The FUAB is legitimized to manage your personal data

[Read to accept](#)

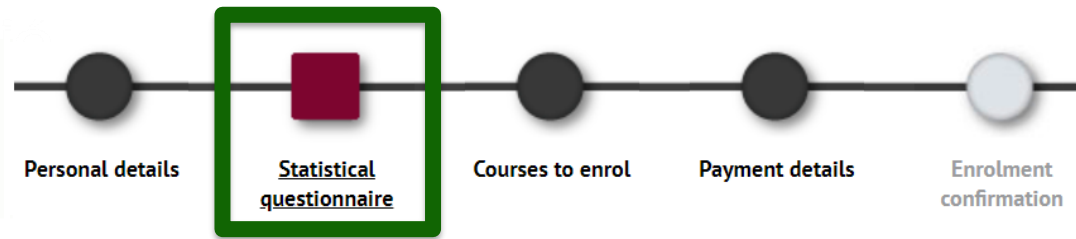
Open the link to accept

☒ Accept

4. To continue, click next:



STEP 2




1. You can answer the statistical questionnaire at this time or at the end of the registration from the website SIA:
[Registration surveys](#)

2. To continue, click next:



STEP 3



1. In the drop-down menu of “[Attendance](#)” it is mandatory to select the full time dedication.

Specialisation	0 - Not specified
Attendance	<div>2 - [Full time] Academic progress regulations 2011: Bachelor's and Master's degrees ▾ 2 - [Full time] Academic progress regulations 2011: Bachelor's and Master's degrees 3 - [Part time] Academic progress regulations 2011: Bachelor's and Master's degrees</div>


- It is only possible to select the part time dedication if the program coordinator has authorized you prior to enrolment.

2. Select the subjects you have to enrol with the button:



!! Important: If the Master's Degree coordinator informed you that you need to enroll in **complementary training subjects**, it is mandatory to enroll them.

STEP 3



3. The subjects you choose will move to the section called "**My selection**". At the credit counter, on the top right, you can check the total number of credits enrolled:

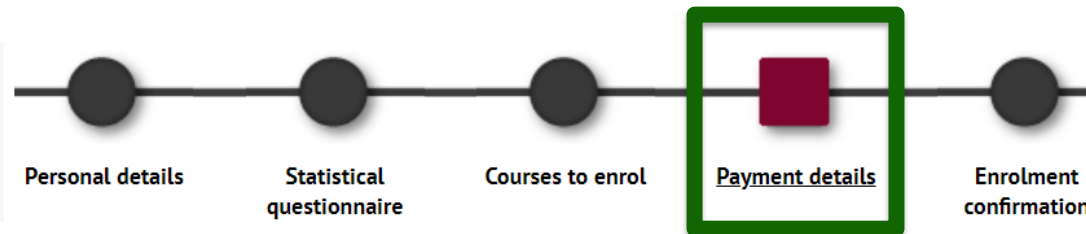
My enrolment	
Subjects	Credits
8	60

4. To continue, click next:



5. If you fail to meet the [minimum or maximum number of credits](#), you have not selected the pending subjects or you are in breach of some other normative of the continuity regime, you will receive a **validation error notice**, please check the selected subjects in order to continue.

STEP 4



1. **“Discount” and “discount type”:** If you have informed [deductions](#), they will automatically appear selected in the “discount type” box.

Discount



Discount type

Available




Selected

60 - FUABf: UAB ex-student, Member CEC, Student JCI
63 - FUABf: Reduction for single payment

- Remember that prior to self-registration, you must scan the supporting documentation and send it through the [e-documentation form](#). Otherwise, you will not be able to enjoy this discount.
- The single-payment bonus is selected by default. Later, if you select the deferred payment option, the bonus will be unchecked.

STEP 4



2. **"Type of scholarship"**: If you have applied for the scholarship, "General/mobility regime (FUABf)" will be automatically selected.

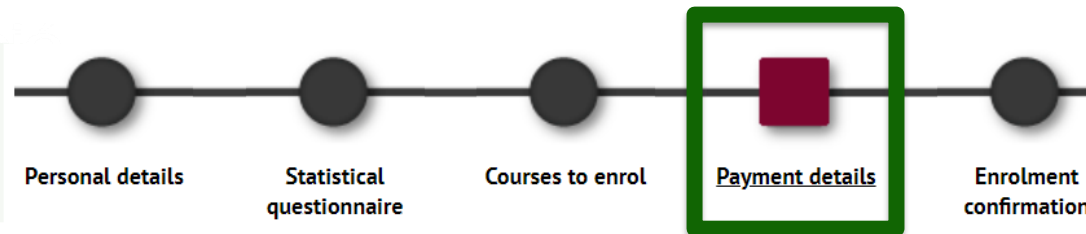
Type of scholarship

Règim general/Mobilitat(FUABf) ▼



i If you register as a grant holder this does not necessarily mean you have been awarded the grant. Please carefully follow the changes in the status of your application in the emails you will receive from AGAUR and in your Government of Catalonia online procedures file.

STEP 4



3. Payment methods:

- **Single payment:** If you want this option, **select the “single payment” box**. A discount of 3% will be automatically applied to the total amount of credits enrolled.

Payment

☒ Single payment ← ☐ Deferred payment

- **Two instalments:** If you want this option, **select the “deferred payment” box**. The first fraction of 60% must be paid within 10 days after the registration and the second fraction of 40% in December.

Payment

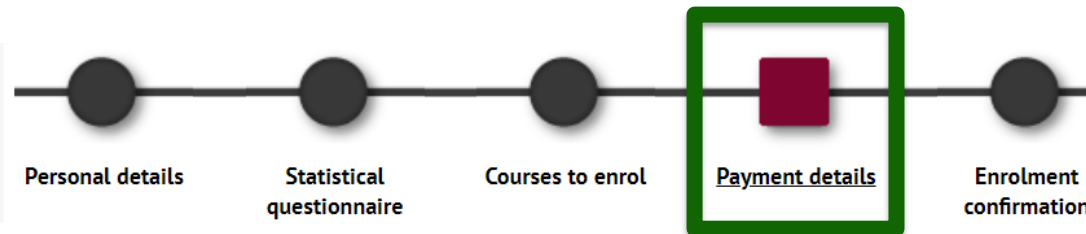
☐ Single payment ☒ Deferred payment ←

- **More instalments through bank financing:** If you want this option, you must select the “**deferred payment**” box and the payment method “**bank payment document**”. Remember that it is also mandatory to apply for the bank financing through [online procedures](#). Once received, we will contact you.

Payment

☐ Single payment ☒ Deferred payment ←

STEP 4



4. **"Payment method":** You can choose to pay by bank card, bank direct debit order or bank payment document. If you have checked the deferred payment box, the two fractions will have the same payment method.
- **Bank Card:** With this option you will proceed to an online point of sale to pay by bank card. You can only select this payment method with a single payment.
 - **Bank direct debit order:** You will have to indicate your bank account details below. At the end of the process, you will have to download or print the direct debit order document and send it signed by the account holder, using this [e-form](#).

Payment of first installment

- ☒ Bank direct debit order
☐ Bank Payment Document

Deferred Payment

Bank direct debit order

- **Bank payment document:** Select this option if you want to pay by **bank transfer**. At the end of the self-registration process, you will be able to download a payment document with the tuition fees and deadlines.

!! Important: If you choose the option of **bank financing**, you must select the **"deferred payment"** box and the payment method **"bank payment document"**. Remember that it is also mandatory to apply for the bank financing through [online procedures](#).

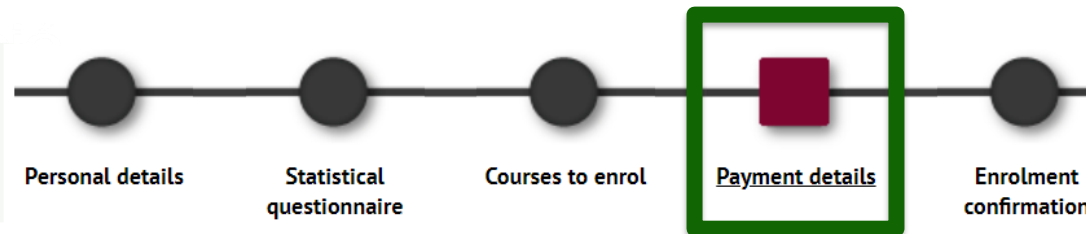
Payment of first installment


- ☐ Bank direct debit order
☒ Bank Payment Document

Deferred Payment


Bank Payment Document

STEP 4



5. **Contribution for solidarity and cooperation actions:** Mark Yes or Not. This donation will be added to the total amount of your tuition.
6. **Join the Sport Service (SAF):** Mark Yes or Not.
7. **Do you want to arrange a complementary insurance at the time of enrolment?** Generally, in master's degrees it is not possible to carry out mobility stays abroad, therefore, you do not have to check this box.
8. To continue, click next: 

STEP 5

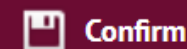


1. In this last step you must **review all the information of your registration**:

- **“General information”**
- **“Academic details”**: Revise all the subjects selected.
- **“Administrative and tuition fees”**: Review the total enrolment amount, deadlines for payment and payment method. The pre-registration payment of 1000 euros will be automatically deducted.









!! If you find any mistake, you can still go back by clicking on the corresponding step in the top menu: “personal details”, “courses to enrol” or “payment details”.

2. After checking the summarized enrolment information, click on the confirm button:



Enrolment documentation

1. Once the enrolment is confirmed, you will have available the **enrolment document** and the **enrolment promissory note or direct debit order document**, depending on the payment method selected.

Document	Options
Enrolment document	   
Enrolment promissory note	   

2. Remember to print, download or send yourself these documents by email. You can also access [Consulting and reprinting the registration document](#)
3. If you have chosen the bank direct debit order, you will have to download or print the direct debit order document and send it signed by the account holder, using this [e-form](#).

!! Review and prepare the tuition fees that will be charged to the account. In case of a returned direct debit order, a surcharge for financial expenses of 0.60% will be added to your tuition.

4. In order to finish the enrolment and leave the website click continue:



Welcome to our school!



Masters.fuabformacio@uab.cat



935 929 710



Escola FUAB Formació



Edifici Blanc
Av. Can Domènech S/N